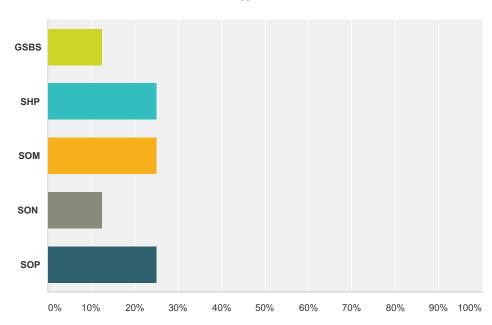
Q1 Please indicate your school:

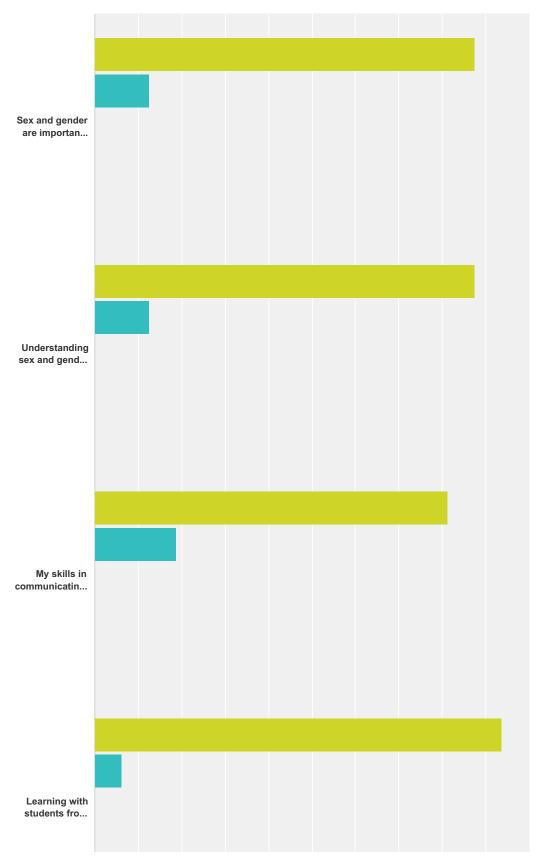


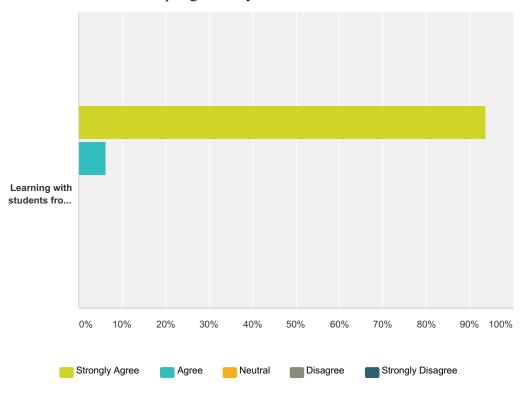


Answer Choices	Responses	
GSBS (1)	12.50%	2
SHP (2)	25.00%	4
SOM (3)	25.00%	4
SON (4)	12.50%	2
SOP (5)	25.00%	4
Total		16

Basic Statistics				
Minimum	Maximum	Median	Mean 3.13	Standard Deviation
1.00	5.00	3.00		1.36

Q2 Please rate the following statements using the provided rating scale.

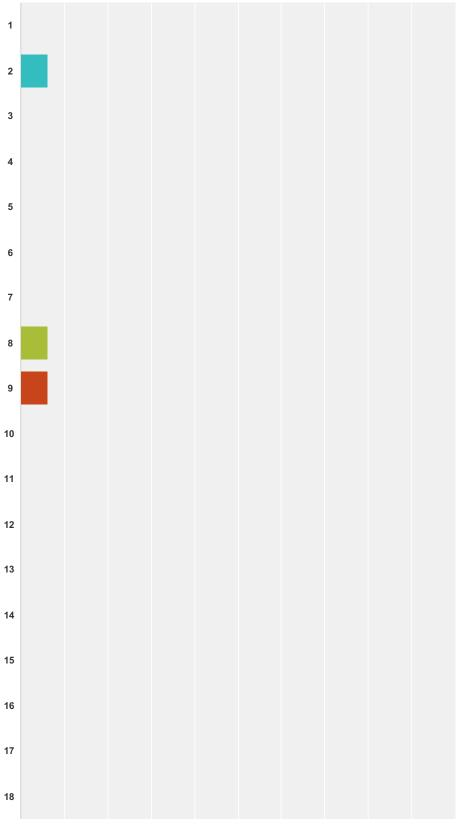


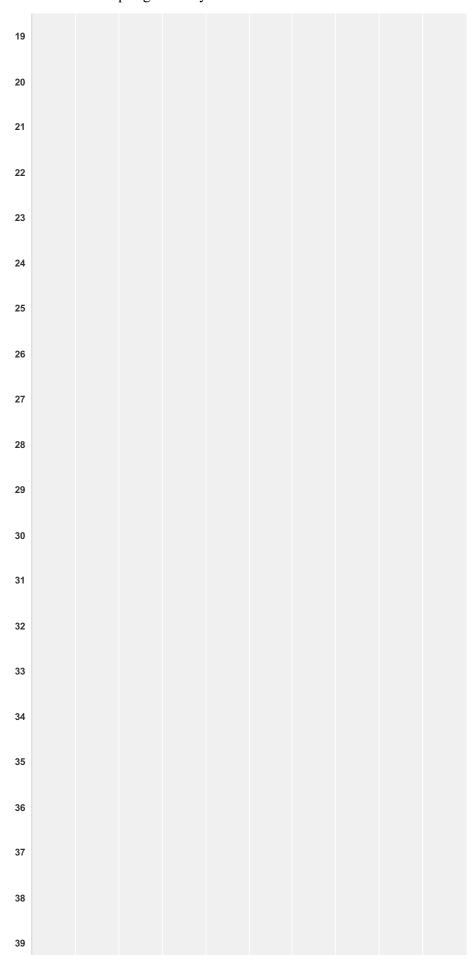


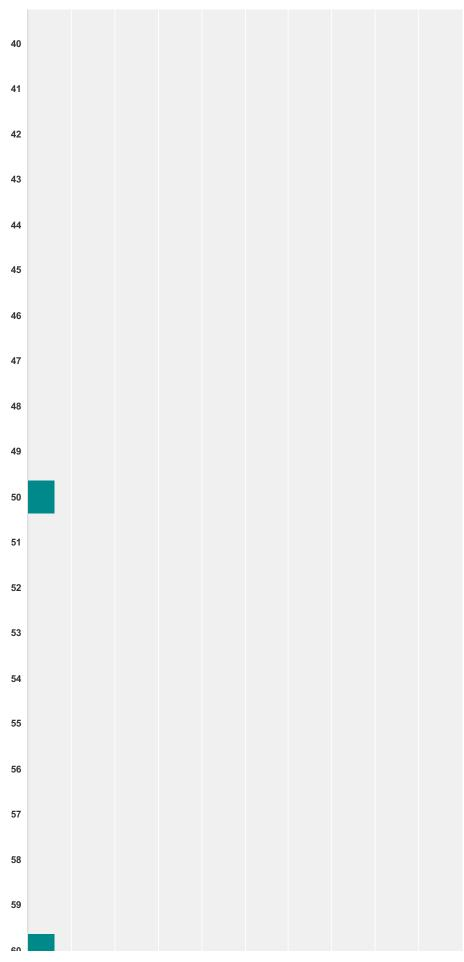
	Strongly Agree (1)	Agree (2)	Neutral (3)	Disagree (4)	Strongly Disagree (5)	Total	Weighted Average
Sex and gender are important variables to consider when providing healthcare.	87.50%	12.50% 2	0.00% 0	0.00% 0	0.00% 0	16	4.88
Understanding sex and gender differences in health is important knowledge for health professions students.	87.50%	12.50% 2	0.00% 0	0.00% 0	0.00% 0	16	4.88
My skills in communicating with other healthcare professionals would be improved through learning with students from other healthcare professions.	81.25% 13	18.75% 3	0.00% 0	0.00% 0	0.00% 0	16	4.81
Learning with students from other healthcare professions is likely to improve the care that patients receive.	93.75% 15	6.25%	0.00% 0	0.00% 0	0.00% 0	16	4.94
Learning with students from other healthcare professions is likely to help overcome stereotypes that are held about the different professions.	93.75% 15	6.25%	0.00% 0	0.00% 0	0.00% 0	16	4.94

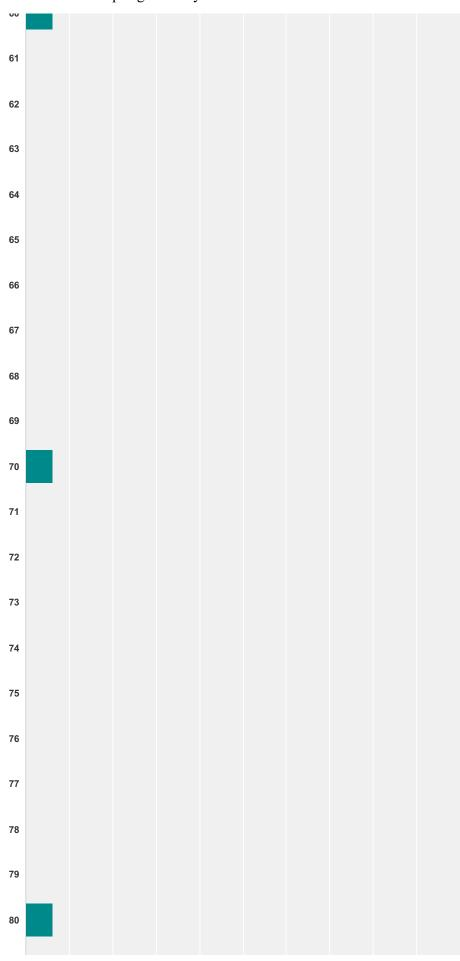
Basic Statistics					
	Minimum	Maximum	Median	Mean	Standard Deviation
Sex and gender are important variables to consider when providing healthcare.	1.00	2.00	1.00	1.13	0.33
Understanding sex and gender differences in health is important knowledge for health professions students.	1.00	2.00	1.00	1.13	0.33
My skills in communicating with other healthcare professionals would be improved through learning with students from other healthcare professions.	1.00	2.00	1.00	1.19	0.3
Learning with students from other healthcare professions is likely to improve the care that patients receive.	1.00	2.00	1.00	1.06	0.24
Learning with students from other healthcare professions is likely to help overcome stereotypes that are held about the different professions.	1.00	2.00	1.00	1.06	0.24

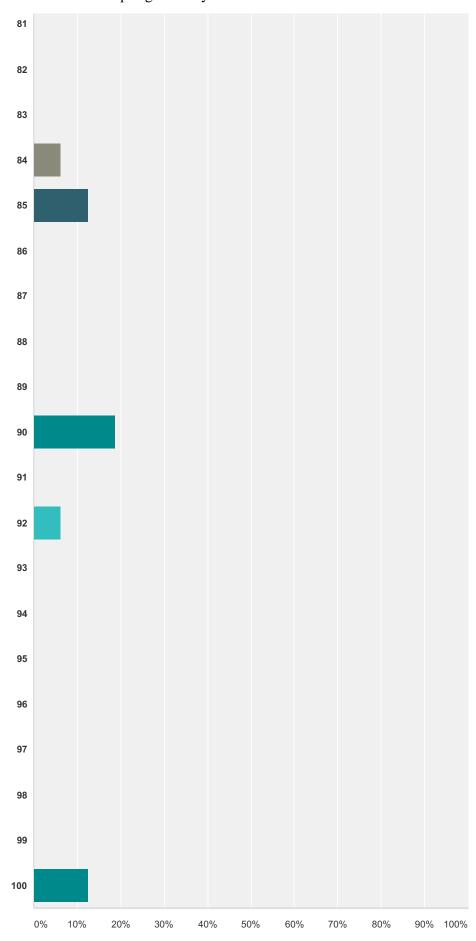
Q3 How confident are you in your ability to use principles of sex and gender specific health to improve patient-centered care?











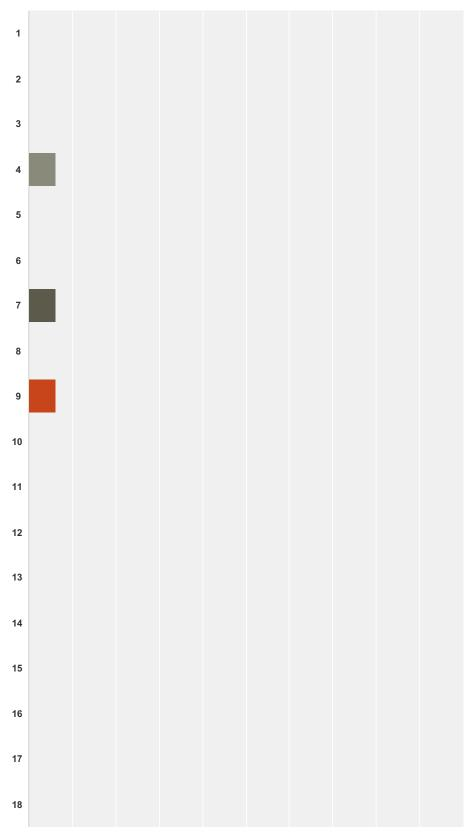
Answer Choices	Responses	
1 (1)	0.00%	0
2 (2)	6.25%	1
3 (3)	0.00%	0
4 (4)	0.00%	0
5 (5)	0.00%	0
6 (6)	0.00%	0
7 (7)	0.00%	0
8 (8)	6.25%	1
9 (9)	6.25%	1
10 (10)	0.00%	0
11 (11)	0.00%	0
12 (12)	0.00%	0
13 (13)	0.00%	0
14 (14)	0.00%	0
15 (15)	0.00%	0
16 (16)	0.00%	0
17 (17)	0.00%	0
18 (18)	0.00%	0
19 (19)	0.00%	0
20 (20)	0.00%	0
20 (20)		
21 (21)	0.00%	0
22 (22)	0.00%	0
23 (23)	0.00%	0
24 (24)	0.00%	0
25 (25)	0.00%	0
26 (26)	0.00%	0
27 (27)	0.00%	0
28 (28)	0.00%	0
29 (29)	0.00%	0
30 (30)	0.00%	0
31 (31)	0.00%	0
32 (32)	0.00%	0
33 (33)	0.00%	0

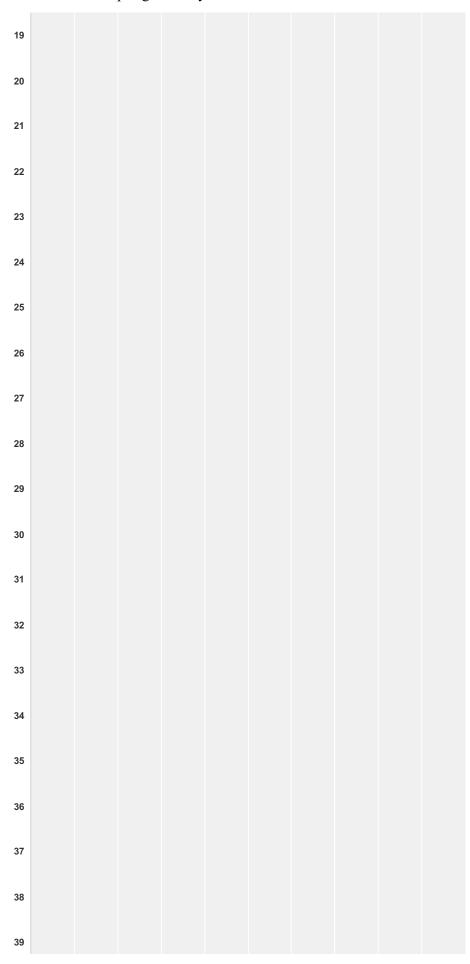
34 (34)	0.00%	0
35 (35)	0.00%	0
36 (36)	0.00%	0
37 (37)	0.00%	0
38 (38)	0.00%	0
39 (39)	0.00%	0
40 (40)	0.00%	0
41 (41)	0.00%	0
42 (42)	0.00%	0
43 (43)	0.00%	0
44 (44)	0.00%	0
45 (45)	0.00%	0
46 (46)	0.00%	0
47 (47)	0.00%	0
48 (48)	0.00%	0
49 (49)	0.00%	0
50 (50)	6.25%	1
51 (51)	0.00%	0
52 (52)	0.00%	0
53 (53)	0.00%	0
54 (54)	0.00%	0
55 (55)	0.00%	0
56 (56)	0.00%	0
57 (57)	0.00%	0
58 (58)	0.00%	0
59 (59)	0.00%	0
60 (60)	6.25%	1
61 (61)	0.00%	0
62 (62)	0.00%	0
63 (63)	0.00%	0
64 (64)	0.00%	0
65 (65)	0.00%	0
66 (66)	0.00%	0
67 (67)	0.00%	0

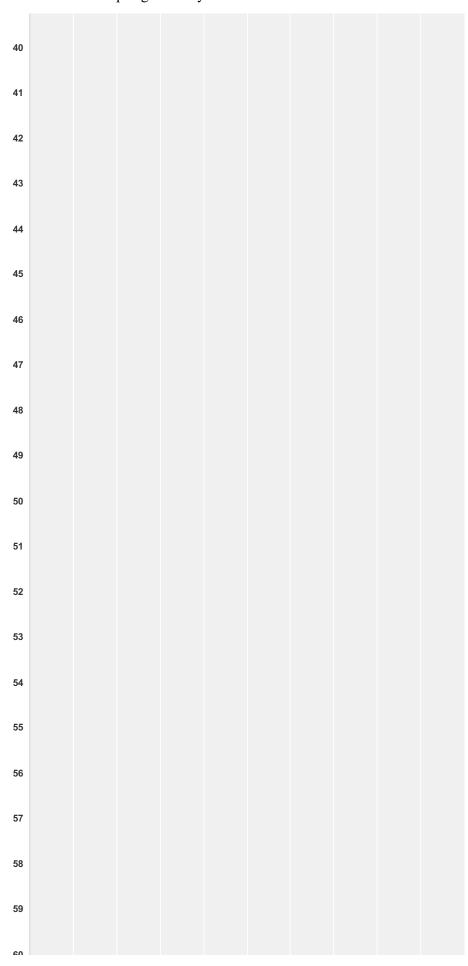
68 (68)	0.00%	0
69 (69)	0.00%	0
70 (70)	6.25%	1
71 (71)	0.00%	0
72 (72)	0.00%	0
73 (73)	0.00%	0
74 (74)	0.00%	0
75 (75)	0.00%	0
76 (76)	0.00%	0
77 (77)	0.00%	0
78 (78)	0.00%	0
79 (79)	0.00%	0
80 (80)	6.25%	1
81 (81)	0.00%	0
82 (82)	0.00%	0
83 (83)	0.00%	0
84 (84)	6.25%	1
85 (85)	12.50%	2
86 (86)	0.00%	0
87 (87)	0.00%	0
88 (88)	0.00%	0
89 (89)	0.00%	0
90 (90)	18.75%	3
91 (91)	0.00%	0
92 (92)	6.25%	1
93 (93)	0.00%	0
94 (94)	0.00%	0
95 (95)	0.00%	0
96 (96)	0.00%	0
97 (97)	0.00%	0
98 (98)	0.00%	0
99 (99)	0.00%	0
100 (100)	12.50%	2
Total		16

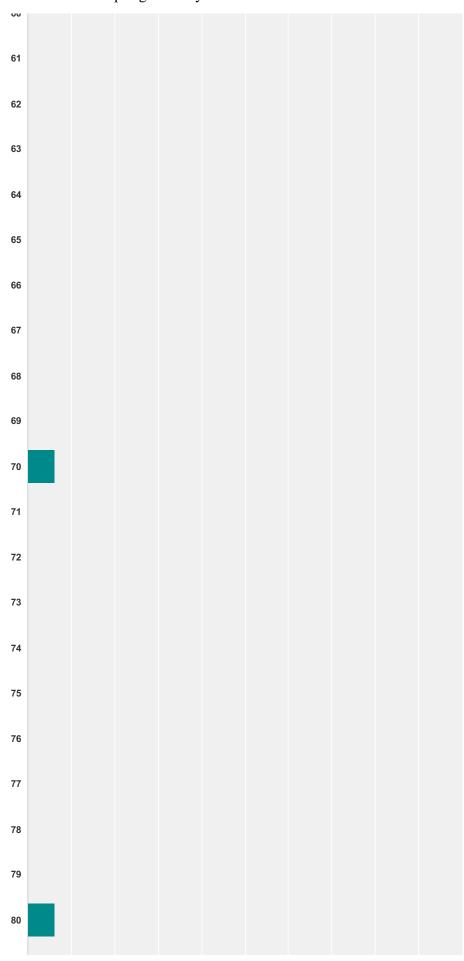
Basic Statistics				
Minimum	Maximum	Median	Mean	Standard Deviation
2.00	100.00	84.50	68.44	32.48

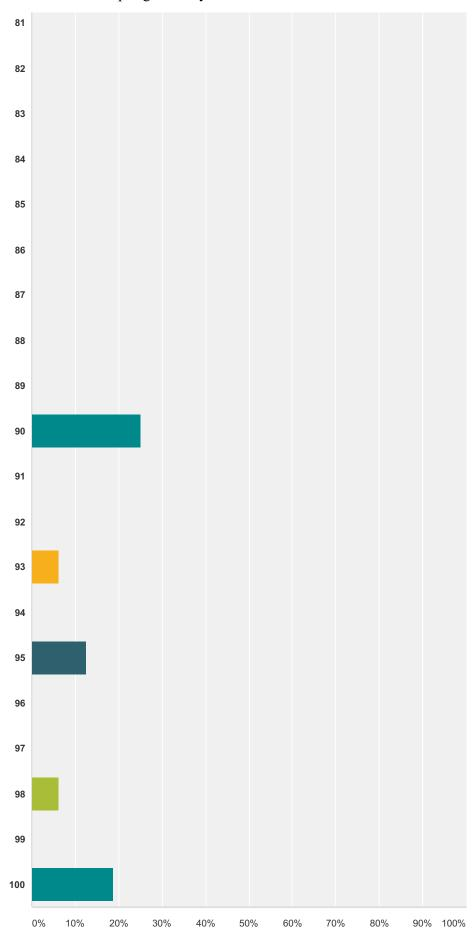
Q4 How confident are you in your ability to identify the various healthcare providers' roles and their respective responsibilities?











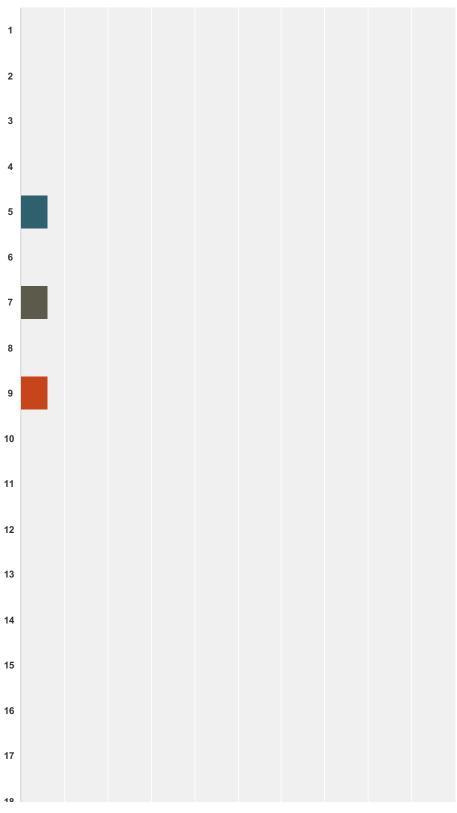
Answer Choices	Responses	
1 (1)	0.00%	0
2 (2)	0.00%	0
3 (3)	0.00%	0
4 (4)	6.25%	1
5 (5)	0.00%	0
6 (6)	0.00%	0
7 (7)	6.25%	1
8 (8)	0.00%	0
9 (9)	6.25%	1
10 (10)	0.00%	0
11 (11)	0.00%	0
12 (12)	0.00%	0
13 (13)	0.00%	0
14 (14)	0.00%	0
15 (15)	0.00%	0
16 (16)	0.00%	0
17 (17)	0.00%	0
18 (18)	0.00%	0
19 (19)	0.00%	0
20 (20)	0.00%	0
20 (20)		
21 (21)	0.00%	0
22 (22)	0.00%	0
23 (23)	0.00%	0
24 (24)	0.00%	0
25 (25)	0.00%	0
26 (26)	0.00%	0
27 (27)	0.00%	0
28 (28)	0.00%	0
29 (29)	0.00%	0
30 (30)	0.00%	0
31 (31)	0.00%	0
32 (32)	0.00%	0
33 (33)	0.00%	0

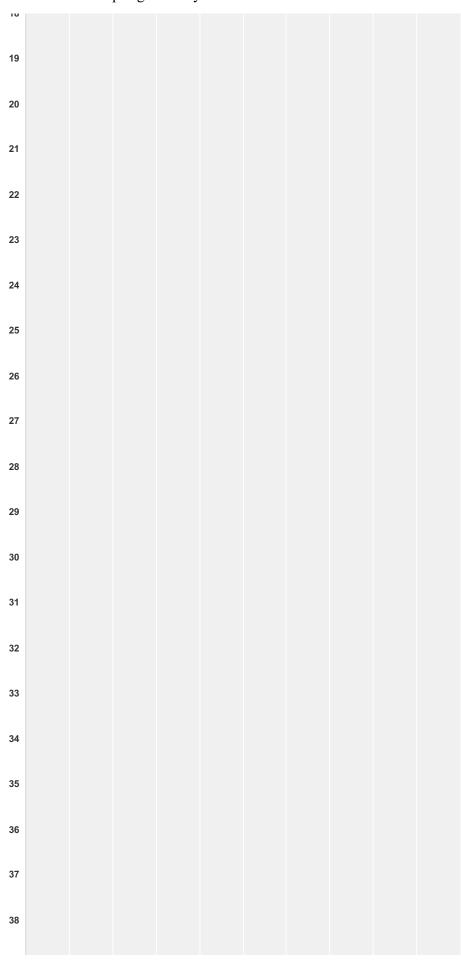
34 (34)	0.00%	0
35 (35)	0.00%	0
36 (36)	0.00%	0
37 (37)	0.00%	0
38 (38)	0.00%	0
39 (39)	0.00%	0
40 (40)	0.00%	0
41 (41)	0.00%	0
42 (42)	0.00%	0
43 (43)	0.00%	0
44 (44)	0.00%	0
45 (45)	0.00%	0
46 (46)	0.00%	0
47 (47)	0.00%	0
48 (48)	0.00%	0
49 (49)	0.00%	0
50 (50)	0.00%	0
51 (51)	0.00%	0
52 (52)	0.00%	0
53 (53)	0.00%	0
54 (54)	0.00%	0
55 (55)	0.00%	0
56 (56)	0.00%	0
57 (57)	0.00%	0
58 (58)	0.00%	0
59 (59)	0.00%	0
60 (60)	0.00%	0
61 (61)	0.00%	0
62 (62)	0.00%	0
63 (63)	0.00%	0
64 (64)	0.00%	0
65 (65)	0.00%	0
66 (66)	0.00%	0
67 (67)	0.00%	0
•		

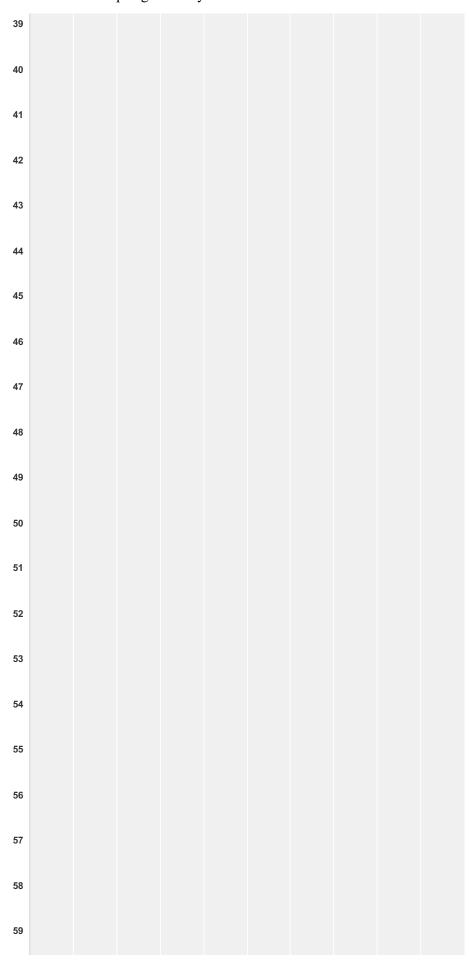
68 (68)	0.00%	0
69 (69)	0.00%	0
70 (70)	6.25%	1
71 (71)	0.00%	0
72 (72)	0.00%	0
73 (73)	0.00%	0
74 (74)	0.00%	0
75 (75)	0.00%	0
76 (76)	0.00%	0
77 (77)	0.00%	0
78 (78)	0.00%	0
79 (79)	0.00%	0
80 (80)	6.25%	1
81 (81)	0.00%	0
82 (82)	0.00%	0
83 (83)	0.00%	0
84 (84)	0.00%	0
85 (85)	0.00%	0
86 (86)	0.00%	0
87 (87)	0.00%	0
88 (88)	0.00%	0
89 (89)	0.00%	0
90 (90)	25.00%	4
91 (91)	0.00%	0
92 (92)	0.00%	0
93 (93)	6.25%	1
94 (94)	0.00%	0
95 (95)	12.50%	2
96 (96)	0.00%	0
97 (97)	0.00%	0
98 (98)	6.25%	1
99 (99)	0.00%	0
100 (100)	18.75%	3
Total		16

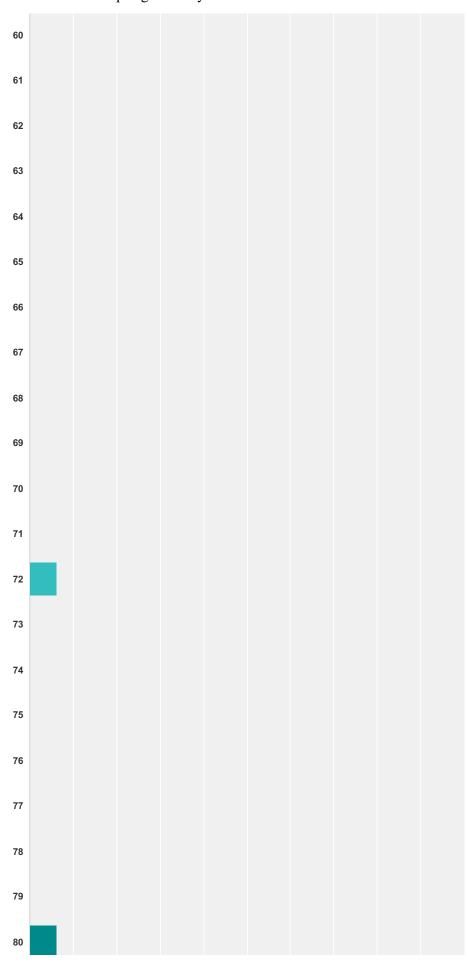
Basic Statistics				
Minimum	Maximum	Median	Mean	Standard Deviation
4.00	100.00	90.00	75.69	34.00

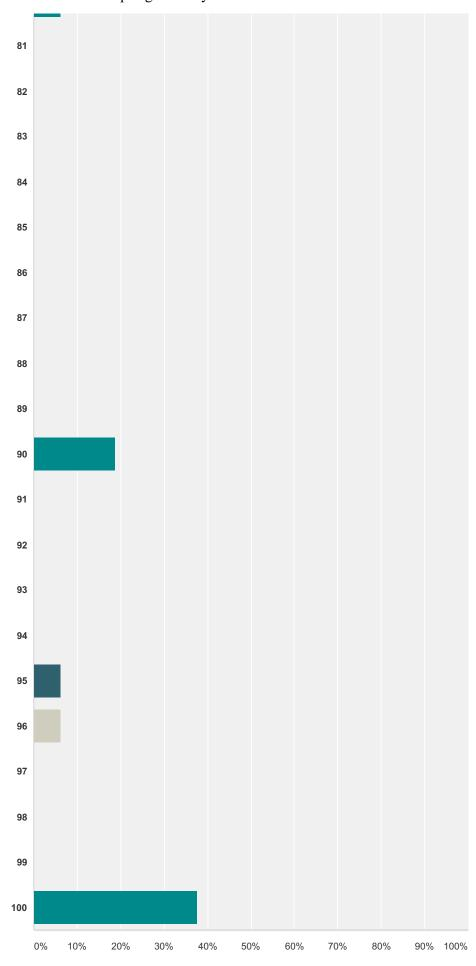
Q5 How confident are you in your ability to communicate effectively with a wide variety of healthcare professionals in a collaborative practice setting?











26 / 42

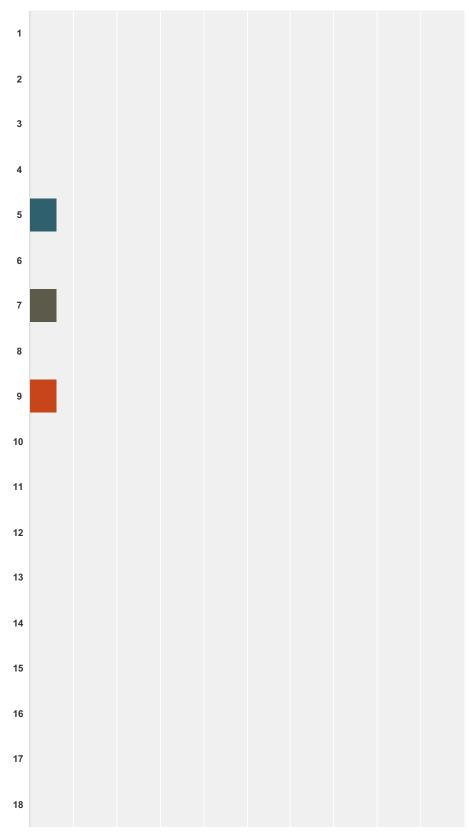
1 (1) 0.00% 2 (2) 0.00% 3 (3) 0.00% 4 (4) 0.00% 5 (5) 0.25% 6 (6) 0.00% 7 (7) 0.25% 9 (8) 0.00% 10 (10) 0.00% 11 (11) 0.00% 12 (12) 0.00% 13 (13) 0.00% 14 (14) 0.00% 15 (15) 0.00% 16 (16) 0.00% 17 (7) 0.00% 19 (17 (17) 0.00% 10 (19) 0.00% 10 (10) 0.00% 11 (11) 0.00% 12 (12) 0.00% 13 (13) 0.00% 14 (14) 0.00% 15 (15) 0.00% 16 (16) 0.00% 17 (17) 0.00% 18 (16) 0.00% 19 (17 (17) 0.00% 10 (19) 0.00% 20 (20) 0.00% 21 (21) 0.00% 22 (22) 0.00% 23 (23) 0.00% 24 (24) 0.00% 25 (25) 0.00% 26 (26) 0.00% 27 (27) 0.00% 28 (26) 0.00% 29 (29) 0.00% 29 (29) 0.00% 20 (20) 0.00%	Answer Choices	Responses	
3 (3) 0.00% 4 (4) 0.00% 5 (5) 0.25% 6 (6) 0.00% 7 (7) 0.25% 8 (8) 0.00% 9 (9) 0.00% 10 (10) 0.00% 11 (11) 0.00% 12 (12) 0.00% 13 (13) 0.00% 14 (14) 0.00% 15 (15) 0.00% 16 (16) 0.00% 17 (17) 0.00% 18 (18) 0.00% 19 (19) 0.00% 10 (20) 0.00% 20 (20) 0.00% 21 (21) 0.00% 22 (22) 0.00% 24 (24) 0.00% 25 (25) 0.00% 26 (26) 0.00% 27 (27) 0.00% 28 (28) 0.00%	1 (1)	0.00%	0
4 (4) 4 (4) 5 (5) 6 (6) 0 .00% 7 (7) 6 .25% 8 (8) 0 .00% 9 (9) 6 .25% 10 (10) 0 .00% 11 (11) 0 .00% 12 (12) 0 .00% 13 (13) 0 .00% 14 (14) 0 .00% 15 (15) 0 .00% 16 (16) 0 .00% 17 (17) 0 .00% 18 (18) 0 .00% 19 (19) 0 .00% 20 (20) 0 .00% 21 (21) 0 .00% 22 (22) 0 .00% 23 (23) 0 .00% 24 (24) 0 .00% 25 (25) 0 .00% 26 (28) 0 .00% 27 (27) 0 .00% 29 (29) 0 .00%	2 (2)	0.00%	0
5 (6) 5 (6) 6 (6) 0 00% 7 (7) 6 25% 8 (8) 9 (9) 6 25% 10 (10) 11 (11) 0 00% 11 (11) 12 (12) 0 00% 13 (13) 0 00% 14 (14) 0 00% 15 (15) 0 00% 16 (16) 0 00% 17 (17) 0 00% 18 (18) 0 00% 20 (20) 0 00% 21 (21) 0 00% 22 (22) 0 00% 24 (24) 0 00% 25 (25) 0 00% 26 (26) 27 (27) 28 (28) 20 (20) 0 00% 29 (29) 0 00%	3 (3)	0.00%	0
6 (6) 6 (8) 7 (7) 8 (8) 9 (9) 10 (10) 11 (11) 12 (12) 0 00% 13 (13) 0 00% 14 (14) 0 00% 15 (15) 0 00% 16 (16) 0 00% 17 (17) 0 00% 18 (18) 0 00% 19 (19) 0 00% 21 (21) 2 (22) 0 00% 21 (21) 0 00% 22 (22) 0 00% 23 (23) 0 00% 24 (24) 0 00% 25 (26) 0 00% 26 (26) 27 (27) 28 (28) 0 00% 30 (30)	4 (4)	0.00%	0
7 (7) 8 (8) 9 (9) 6 .25% 10 (10) 11 (11) 0 .00% 12 (12) 13 (13) 0 .00% 14 (14) 0 .00% 15 (15) 0 .00% 16 (16) 0 .00% 17 (17) 0 .00% 18 (18) 0 .00% 19 (19) 0 .00% 19 (22) 22 (20) 23 (23) 24 (24) 25 (25) 26 (26) 27 (27) 28 (28) 29 (29) 30 (30)	5 (5)	6.25%	1
8 (8) 9 (9) 6.25% 10 (10) 0.00% 11 (11) 0.00% 12 (12) 0.00% 13 (13) 0.00% 14 (14) 0.00% 15 (15) 0.00% 16 (16) 0.00% 17 (17) 0.00% 18 (18) 0.00% 19 (19) 0.00% 20 (20) 0.00% 21 (21) 22 (22) 0.00% 24 (24) 0.00% 25 (25) 0.00% 26 (26) 0.00% 27 (27) 0.00% 29 (29) 0.00%	6 (6)	0.00%	0
9 (9) 10 (10) 10 (10) 11 (11) 12 (12) 13 (13) 14 (14) 15 (15) 16 (16) 17 (17) 18 (18) 19 (19) 20 (20) 21 (21) 22 (22) 23 (23) 24 (24) 25 (25) 26 (26) 27 (27) 28 (28) 29 (29) 30 (30) 20 (00%	7 (7)	6.25%	1
10 (10) 11 (11) 12 (12) 0.00% 13 (13) 0.00% 14 (14) 0.00% 15 (15) 0.00% 16 (16) 0.00% 17 (17) 0.00% 19 (19) 0.00% 20 (20) 21 (21) 22 (22) 0.00% 22 (22) 0.00% 24 (24) 0.00% 25 (25) 0.00% 26 (26) 0.00% 27 (27) 0.00% 20 (20) 0.00% 20 (20) 0.00% 21 (21) 22 (22) 0.00% 23 (23) 0.00% 24 (24) 0.00% 25 (25) 0.00% 26 (28) 0.00% 27 (27) 0.00% 28 (28) 0.00%	8 (8)	0.00%	0
11 (11) 12 (12) 0.00% 13 (13) 0.00% 14 (14) 0.00% 15 (15) 0.00% 16 (16) 0.00% 17 (17) 0.00% 18 (18) 0.00% 20 (20) 0.00% 21 (21) 0.00% 22 (22) 0.00% 23 (23) 0.00% 24 (24) 0.00% 25 (25) 0.00% 26 (26) 0.00% 27 (27) 0.00% 28 (28) 0.00% 0.00% 0.00%	9 (9)	6.25%	1
12 (12) 0.00% 13 (13) 0.00% 14 (14) 0.00% 15 (15) 0.00% 16 (16) 0.00% 17 (17) 0.00% 18 (18) 0.00% 19 (19) 0.00% 20 (20) 0.00% 21 (21) 0.00% 22 (22) 0.00% 23 (23) 0.00% 24 (24) 0.00% 25 (25) 0.00% 26 (26) 0.00% 27 (27) 0.00% 28 (28) 0.00% 29 (29) 0.00%	10 (10)	0.00%	0
13 (13)	11 (11)	0.00%	0
14 (14)	12 (12)	0.00%	0
15 (15) 0.00% 16 (16) 0.00% 17 (17) 0.00% 18 (18) 0.00% 19 (19) 0.00% 20 (20) 0.00% 21 (21) 0.00% 22 (22) 0.00% 23 (23) 0.00% 24 (24) 0.00% 25 (25) 0.00% 26 (26) 0.00% 27 (27) 0.00% 28 (28) 0.00% 29 (29) 0.00%	13 (13)	0.00%	0
16 (16) 0.00% 17 (17) 0.00% 18 (18) 0.00% 19 (19) 0.00% 20 (20) 0.00% 21 (21) 0.00% 22 (22) 0.00% 23 (23) 0.00% 24 (24) 0.00% 25 (25) 0.00% 26 (26) 0.00% 27 (27) 0.00% 28 (28) 0.00% 29 (29) 0.00%	14 (14)	0.00%	0
17 (17) 0.00% 18 (18) 0.00% 19 (19) 0.00% 20 (20) 0.00% 21 (21) 0.00% 22 (22) 0.00% 23 (23) 0.00% 24 (24) 0.00% 25 (25) 0.00% 26 (26) 0.00% 27 (27) 0.00% 28 (28) 0.00% 29 (29) 0.00% 30 (30) 0.00%	15 (15)	0.00%	0
18 (18) 0.00% 19 (19) 0.00% 20 (20) 0.00% 21 (21) 0.00% 22 (22) 0.00% 23 (23) 0.00% 24 (24) 0.00% 25 (25) 0.00% 26 (26) 0.00% 27 (27) 0.00% 28 (28) 0.00% 29 (29) 0.00% 30 (30) 0.00%	16 (16)	0.00%	0
19 (19) 20 (20) 21 (21) 22 (22) 0.00% 23 (23) 24 (24) 0.00% 25 (25) 0.00% 26 (26) 0.00% 27 (27) 0.00% 28 (28) 0.00% 0.00% 0.00% 10 (0.00% 10 (0.00%) 10 (0.00%) 10 (0.00%) 10 (0.00%) 11 (11 (11 (11 (11 (11 (11 (11 (11 (11	17 (17)	0.00%	0
20 (20) 21 (21) 0.00% 22 (22) 0.00% 23 (23) 0.00% 24 (24) 0.00% 25 (25) 0.00% 26 (26) 0.00% 27 (27) 0.00% 28 (28) 0.00% 29 (29) 0.00%	18 (18)	0.00%	0
21 (21) 22 (22) 0.00% 23 (23) 0.00% 24 (24) 0.00% 25 (25) 0.00% 26 (26) 0.00% 27 (27) 0.00% 28 (28) 0.00% 29 (29) 0.00%	19 (19)	0.00%	0
22 (22) 23 (23) 24 (24) 25 (25) 26 (26) 27 (27) 28 (28) 29 (29) 30 (30) 0.00% 0.00% 0.00% 0.00% 0.00% 0.00% 0.00% 0.00%	20 (20)	0.00%	0
23 (23) 24 (24) 25 (25) 26 (26) 27 (27) 28 (28) 29 (29) 30 (30) 0.00% 0.00% 0.00% 0.00% 0.00%	21 (21)	0.00%	0
24 (24) 25 (25) 0.00% 26 (26) 0.00% 27 (27) 0.00% 28 (28) 0.00% 29 (29) 0.00% 0.00%	22 (22)	0.00%	0
25 (25) 26 (26) 27 (27) 28 (28) 29 (29) 30 (30) 0.00% 0.00% 0.00%	23 (23)	0.00%	0
26 (26) 27 (27) 28 (28) 29 (29) 30 (30) 0.00% 0.00% 0.00%	24 (24)	0.00%	0
27 (27) 28 (28) 29 (29) 30 (30) 0.00% 0.00%	25 (25)	0.00%	0
28 (28) 29 (29) 30 (30) 0.00% 0.00%	26 (26)	0.00%	0
29 (29) 0.00% 30 (30) 0.00%	27 (27)	0.00%	0
30 (30) 0.00%	28 (28)	0.00%	0
	29 (29)	0.00%	0
31 (31) 0.00%	30 (30)	0.00%	0
	31 (31)	0.00%	0
32 (32) 0.00%	32 (32)	0.00%	0

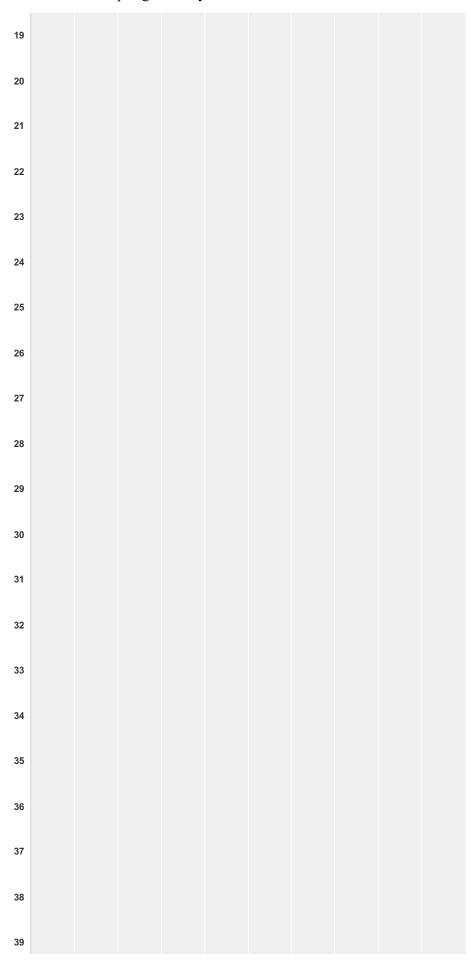
33 (33)	0.00%	0
34 (34)	0.00%	0
35 (35)	0.00%	0
36 (36)	0.00%	0
37 (37)	0.00%	0
38 (38)	0.00%	0
39 (39)	0.00%	0
40 (40)	0.00%	0
41 (41)	0.00%	0
42 (42)	0.00%	0
43 (43)	0.00%	0
44 (44)	0.00%	0
45 (45)	0.00%	0
46 (46)	0.00%	0
47 (47)	0.00%	0
48 (48)	0.00%	0
49 (49)	0.00%	0
50 (50)	0.00%	0
51 (51)	0.00%	0
52 (52)	0.00%	0
53 (53)	0.00%	0
54 (54)	0.00%	0
55 (55)	0.00%	0
56 (56)	0.00%	0
57 (57)	0.00%	0
58 (58)	0.00%	0
59 (59)	0.00%	0
60 (60)	0.00%	0
61 (61)	0.00%	0
62 (62)	0.00%	0
63 (63)	0.00%	0
64 (64)	0.00%	0
65 (65)	0.00%	0
66 (66)	0.00%	0

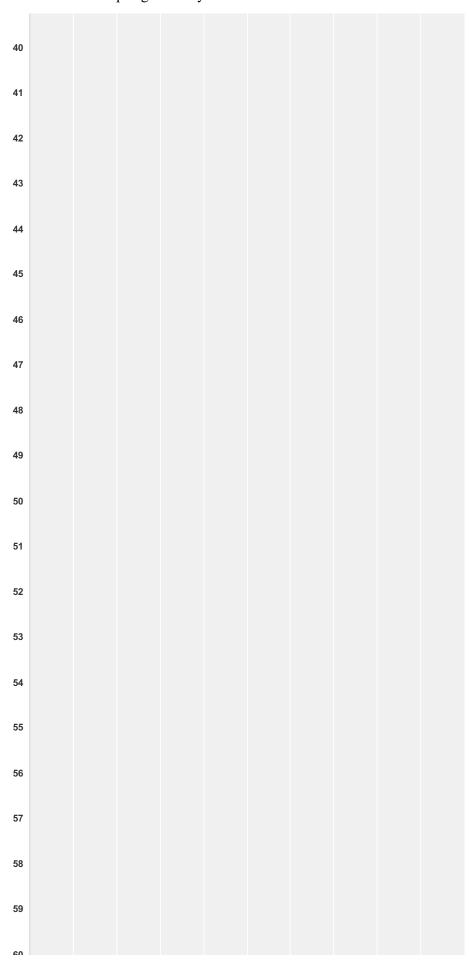
67 (67)	0.00%	0
68 (68)	0.00%	0
69 (69)	0.00%	0
70 (70)	0.00%	0
71 (71)	0.00%	0
72 (72)	6.25%	1
73 (73)	0.00%	0
74 (74)	0.00%	0
75 (75)	0.00%	0
76 (76)	0.00%	0
77 (77)	0.00%	0
78 (78)	0.00%	0
79 (79)	0.00%	0
80 (80)	6.25%	1
81 (81)	0.00%	0
82 (82)	0.00%	0
83 (83)	0.00%	0
84 (84)	0.00%	0
85 (85)	0.00%	0
86 (86)	0.00%	0
87 (87)	0.00%	0
88 (88)	0.00%	0
89 (89)	0.00%	0
90 (90)	18.75%	3
91 (91)	0.00%	0
92 (92)	0.00%	0
93 (93)	0.00%	0
94 (94)	0.00%	0
95 (95)	6.25%	1
96 (96)	6.25%	1
97 (97)	0.00%	0
98 (98)	0.00%	0
99 (99)	0.00%	0
100 (100)	37.50%	6
Total		16

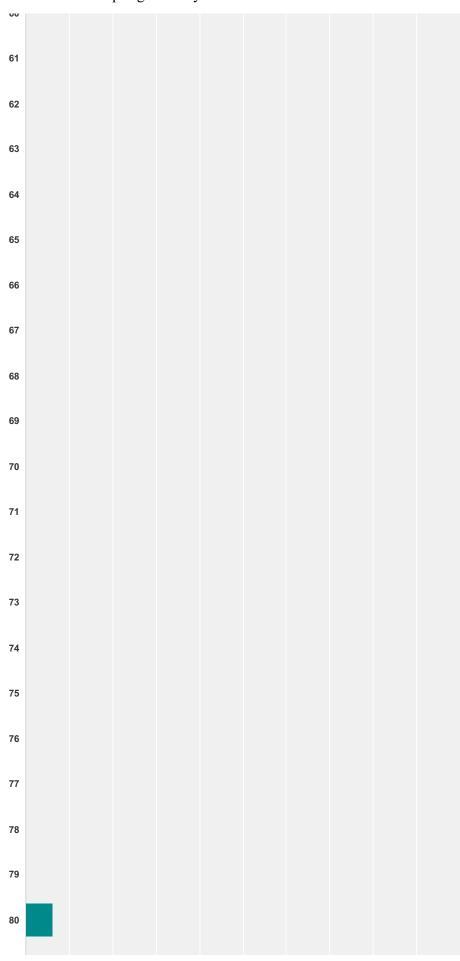
Basic Statistics				
Minimum	Maximum	Median	Mean 77.13	Standard Deviation
5.00	100.00	92.50		34.56

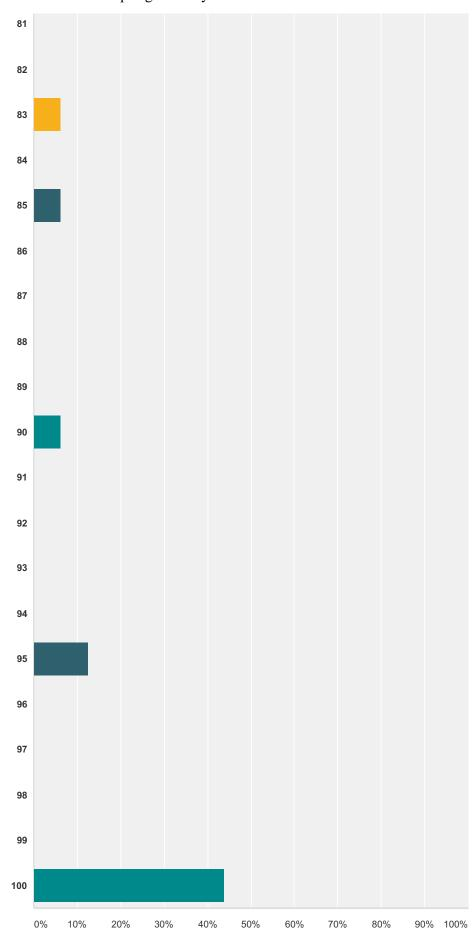
Q6 How confident are you in your ability to work effectively within a team of other healthcare professionals?











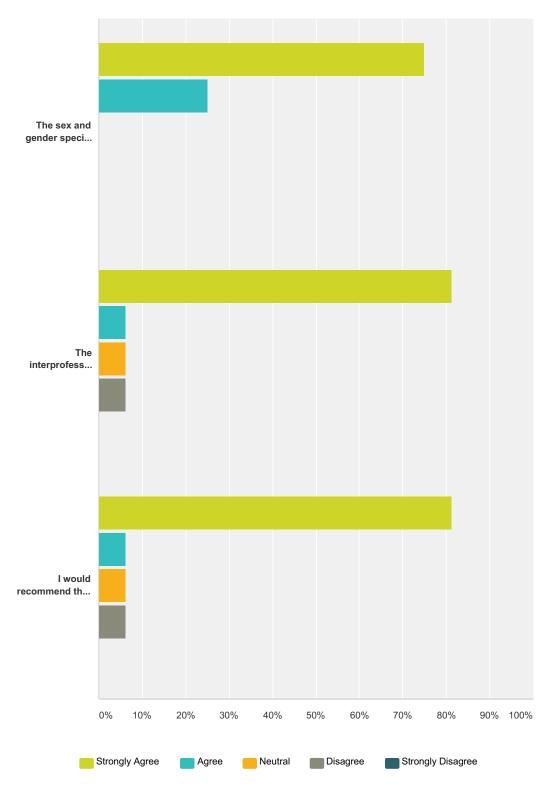
Answer Choices	Responses	
1 (1)	0.00%	0
2 (2)	0.00%	0
3 (3)	0.00%	0
4 (4)	0.00%	0
5 (5)	6.25%	1
6 (6)	0.00%	0
7 (7)	6.25%	1
8 (8)	0.00%	0
9 (9)	6.25%	1
10 (10)	0.00%	0
11 (11)	0.00%	0
12 (12)	0.00%	0
13 (13)	0.00%	0
14 (14)	0.00%	0
15 (15)	0.00%	0
16 (16)	0.00%	0
17 (17)	0.00%	0
18 (18)	0.00%	0
19 (19)	0.00%	0
20 (20)	0.00%	0
20 (20)		
21 (21)	0.00%	0
22 (22)	0.00%	0
23 (23)	0.00%	0
24 (24)	0.00%	0
25 (25)	0.00%	0
26 (26)	0.00%	0
27 (27)	0.00%	0
28 (28)	0.00%	0
29 (29)	0.00%	0
30 (30)	0.00%	0
31 (31)	0.00%	0
32 (32)	0.00%	0
33 (33)	0.00%	0

34 (34)	0.00%	0
35 (35)	0.00%	0
36 (36)	0.00%	0
37 (37)	0.00%	0
38 (38)	0.00%	0
39 (39)	0.00%	0
40 (40)	0.00%	0
41 (41)	0.00%	0
42 (42)	0.00%	0
43 (43)	0.00%	0
44 (44)	0.00%	0
45 (45)	0.00%	0
46 (46)	0.00%	0
47 (47)	0.00%	0
48 (48)	0.00%	0
49 (49)	0.00%	0
50 (50)	0.00%	0
51 (51)	0.00%	0
52 (52)	0.00%	0
53 (53)	0.00%	0
54 (54)	0.00%	0
55 (55)	0.00%	0
56 (56)	0.00%	0
57 (57)	0.00%	0
58 (58)	0.00%	0
59 (59)	0.00%	0
60 (60)	0.00%	0
61 (61)	0.00%	0
62 (62)	0.00%	0
63 (63)	0.00%	0
64 (64)	0.00%	0
65 (65)	0.00%	0
66 (66)	0.00%	0
67 (67)	0.00%	0

68 (68)	0.00%	0
69 (69)	0.00%	0
70 (70)	0.00%	0
71 (71)	0.00%	0
72 (72)	0.00%	0
73 (73)	0.00%	0
74 (74)	0.00%	0
75 (75)	0.00%	0
76 (76)	0.00%	0
77 (77)	0.00%	0
78 (78)	0.00%	0
79 (79)	0.00%	0
80 (80)	6.25%	1
81 (81)	0.00%	0
82 (82)	0.00%	0
83 (83)	6.25%	1
84 (84)	0.00%	0
85 (85)	6.25%	1
86 (86)	0.00%	0
87 (87)	0.00%	0
88 (88)	0.00%	0
89 (89)	0.00%	0
90 (90)	6.25%	1
91 (91)	0.00%	0
92 (92)	0.00%	0
93 (93)	0.00%	0
94 (94)	0.00%	0
95 (95)	12.50%	2
96 (96)	0.00%	0
97 (97)	0.00%	0
98 (98)	0.00%	0
99 (99)	0.00%	0
100 (100)	43.75%	7
Total		16

Basic Statistics				
Minimum	Maximum	Median	Mean	Standard Deviation
5.00	100.00	95.00	78.06	34.75

Q7 Please rate the following statements using the provided rating scale.



The sex and gender specific health aspect of this learning experience were beneficial and meaningful to me in preparation for my future as a health care professional.	75.00% 12	25.00% 4	0.00% 0	0.00% O	0.00% O	16	4.75
The interprofessional case-based aspect of this learning experience were beneficial and meaningful to me in preparation for my future as a health care professional.	81.25% 13	6.25%	6.25% 1	6.25%	0.00% O	16	4.63
I would recommend this interprofessional case-based learning experience to my colleagues and peers.	81.25% 13	6.25%	6.25%	6.25%	0.00% 0	16	4.63

asic Statistics					
	Minimum	Maximum	Median	Mean	Standard Deviation
The sex and gender specific health aspect of this learning experience were beneficial and meaningful to me in preparation for my future as a health care professional.	1.00	2.00	1.00	1.25	0.43
The interprofessional case-based aspect of this learning experience were beneficial and meaningful to me in preparation for my future as a health care professional.	1.00	4.00	1.00	1.38	0.86
I would recommend this interprofessional case-based learning experience to my colleagues and peers.	1.00	4.00	1.00	1.38	0.86

Q8 Please list any suggestions for ways to improve the case-based learning experience for future students:

#	Responses	Date
1	none, I really enjoyed the morning!	3/25/2016 11:41 AM
2	I think this was very much based on medicine and pharmacy. SHP did not have a major role in the discussions of the clues or the case.	3/25/2016 11:31 AM
3	none at this time thank you	3/25/2016 11:27 AM
4	More clear objectives and goals for the case.	3/25/2016 11:17 AM
5	Provide some more case history information to the students.	3/25/2016 11:17 AM